

VAC-1000/VAC-600H

Air-Suction Collator

World fastest collator in this class. Programmed collating function.



Horizon's unique rotary suction feeding system operates effectively on a wide range of paper stocks. The VAC-1000/VAC-600H towers can also be placed in-line with Horizon bookletmaking systems.

The VAC-1000/VAC-600H takes advantage of Horizon's unique feeding technology and continues the Horizon development concept of "high speed", "high performance" and "high quality".

The VAC-1000/VAC-600H performs a wide range of applications at high productivity, with flexible but powerful programming and user-friendly operation.

VAC-600Hc VAC-600Ha VAC-600H (12 bins) + ST-20 + PJ-77R

Features

User-friendly operation by color touchscreen and wireless remote control

A large color touchscreen is icon-based for user-friendly operation. The graphical screen guides the user through all set-up procedures with ease. Frequently operated buttons are arranged on a wireless remote control, which is included as standard. The remote provides for collating speed adjustment and start/stop/jog operation, and lets you monitor the feeding or delivering condition.





All displayed in the touchscreen

Double feeding, misfeeding or sheet jamming are individually displayed for all bins. If any errors occur, a description and location of the problem are displayed and the machine will stop.

Reliable sensing capability

High-power double feed detect sensor

High-intensity infrared LED's are employed at each bin for double feed detection. These long-lasting LED's save the time and cost of replacing individual lamps.



Double Feed Detect Sensor

Image checking system IC2-V600

Option (Only for VAC-600H)

The VAC-600H can be equipped with an image checking camera. This checking system stores and checks the printed image of each page on each feed cycle to insure page order and integrity. The camera is housed in the transport section for space efficiency.



New powerful blower for reliable feeding

The new Horizon blower is 33% more powerful than conventional collator blowers. Vacuum air and blower air can be individu-

ally adjusted for a wide range of paper qualities and sizes.

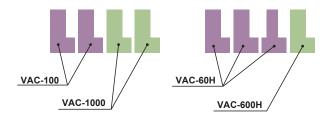


Wide choice of receiving trays

Choose between the criss-cross receiving tray for signatures, or the stacker receiving tray for large volume collated sets. An optional paper jogger is also available.

Connectable to VAC-100/VAC-60H

The VAC-1000 can be connected to existing VAC-100, and the VAC-600H can be connected to existing VAC-60H towers. * Retrofit of the VAC-100 or VAC-60H may be necessary.



Connectable to bookletmaking system

The VAC-1000/VAC-600H can be connected to Horizon bookletmakers to form a complete in-line bookletmaking system.

2

Further Details of VAC-1000/VAC-600H

Module Configuration and Features

Tower a: Front module with the touchscreen display.

Tower m: Extension module without the touchscreen display.

Tower C: Rear module with the touchscreen display.

(Necessary for right side delivery)



VAC-600H (36 bins) + ST-60 + PJ-77R

Reliable suction rotor feeding

Horizon's unique suction rotor feeding system can feed a wide variety of paper stocks. Even signatures can be fed consistently. The feed wheel employs a special, highly durable rubber for totally mark-less feeding. Feed height sensors and air blowers enable a broad range of sheets to be fed with ease.

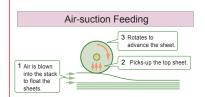


ST-60

Suction feed section on a bin Stable feeding capability for a wide range of sheets.

What is suction rotor feeding?

Air is blown into the stack to float the sheets. The air rotor then picks-up the top sheet and rotates to advance the sheet.



High speed and continuous collating

The VAC-1000 can collate using 10 bins in a single tower. Maximum 6 towers can be connected for a 60-bin system. Sheets can be piled up to 130 mm in each bin of the VAC-600H to reduce bin loading time. This provides the operator with ample time to prepare stock for reloading.

Model	Max. Number of Bins	Bin Pile Height	Production Speed	Continuous Running Time ⁺³
VAC-1000	60 bins (6 towers)	55 mm / 2.16"	9,900 sets per hour 1	6.6 min
VAC-600H	36 bins (6 towers)	130 mm / 5.11"	9,900 sets per hour ^{*2}	15.6 min

- *1 A5LEF, Straight receiving on 10 bins
- *2 A5LEF, Straight receiving on 6 bins
- *3 When running with 5,000 sets per hour collating 80 gsm normal paper

Efficient programming functions

The VAC-1000/VAC-600H is equipped with advanced programming functions for easy and efficient collating.

Double Cycle

When any bin in the first collator section empties, the system immediately switches over to the second section and continues collating. This maximizes efficiency by giving the operator ample time to prepare stock for reloading.

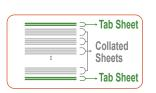
Dual Cover Feed

The top two bins are prepared for feeding covers. When one cover bin empties, the collator automatically switches over to the other cover bin.



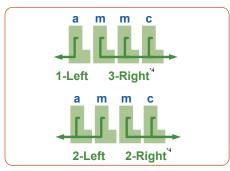
Preset Tabbing

Up to 2 tab sheets can be inserted to every pre-set collation. Especially useful for inserting two sheets as front and back covers.



Left and right side delivery 4

The operator can run sets into the bookletmaking system at the left side, while at the same time collating straight sets into the receiving tray on the right side of the system. The right side delivery is useful for collating reverse-numbering jobs because the sheets are turned over during transport.



*4 The tower c is necessary for right side delivery.

Memorize frequent job settings

Collating speed, type of program used, number of bins used, and sensor sensitivity settings are stored in the system memory for quick restart of regular job. Up to 9 different jobs can be memorized.

4

Optional Accessories

Wide variety of options are available

Criss-Cross Receiving Tray **SW-12/SW-20**

The criss-cross receiving tray swings 90 degrees at each collating interval, clearly separating collated sets to simply post-collating processes. This is also suitable for piling sets onto previously collated sets.



Option

Option

Option

Driven by an independent motor, the paper jogger vibrates collated sheets into perfect alignment. The jogger tray rises automatically by a foot switch to start collating.



Bypass Stacker **ST-40**

Paper Jogger **PJ-77**

Errored sets are delivered to the built-in reject tray for non-stop operation. Connected between the collating and bookletmaking systems, the ST-40 serves as a high-capacity offset or straight stacking device.



Sub Accumulator SA-40

The SA-40 can be connected between the collator and the ST-40. The SA-40 accumulates the sheets delivered from the collator and stabilizes the sheet jog for the stitcher for quality bookletmaking.



a-Tower Kit CTK-100

Option

The a-tower kit is required for a-towers to deliver to the right side. This kit is not required for the right side delivery on the c-tower.

Hand-Marry Unit HMU-100

Option

The hand-marry unit can be connected to maximum 2 towers. Possible Booklet Size: Max. 350 x 500 mm / 13.77" x 19.68"

Min. 120 x 148 mm / 4.78" x 5.83"

Thickness: Max. 80 gsm normal paper, 50 sheets (5 mm / 0.20")

Min. 80 gsm normal paper, 1 sheet (0.1 mm / 0.004")

The HUM-100 cannot be connected to the c-tower.

Stacker Receiving Tray ST-20

The stacker receiving tray shifts each collated set laterally, separating the collated sets. When an empty pallet is presented, the stacker rises to its home position to start collating.



Stacker Receiving Tray for Right Side Delivery **ST-20R** Option

The stacker receiving tray shifts each collated set delivered on the right side laterally.



Paper Jogger for Right Side Delivery **PJ-77R**

Option

The paper jogger vibrates collated sheets delivered on the right side into perfect alignment.



Tandem Stacker ST-60

The twin-tray design delivers 8,000 sets per hour as neatly jogged off-set stacks. When one stack tray becomes full, the sets automatically route to the other stack tray, with no system slowdown.



Bypass Conveyor BC-20

Option

The BC-20 can be connected with the collators and receiving trays (SW-12/SW-20) all together. The BC-20 switches over from bookletmaking to stacking with simple push of a button.



Extra Air Blower for Separation Air

EAB-1000

Option (Only for VAC-1000)

The EAB-1000 improves the feeding operation with coated

Dimentions: W580 x D230 x H320 mm / W22.9" x D9.1" x H12.6"

A4 Landscape Kit

LG-1000

Option (Only for VAC-1000)

LG-1000 landscape guide enables to load the sheet length up to 610 mm / 24" for A4 landscape booklet production.

Digital Feed Kit

D-VAC600

Option (Only for VAC-600H)

The D-VAC600 allows the VAC-600H collator to be used as a feeder for digital prints.

Advanced bookletmaking system solution

Saddle-stitching System **StitchLiner5500**

The Horizon StitchLiner5500 is an innovative saddle-stitching system which incorporates flat sheet collating, scoring, folding, stitching and three-knife trimming in line. Folding is performed in-line to simplify the saddle-stitching workflow and improve operational efficiency. With high productivity and quick-changeover, the StitchLiner5500 is ideal for short, mediumand long production runs.

Bookletmaking System SPF-200A+FC-200A

High performance in-line bookletmaking system with collating, stitching, folding and fore-edge trimming. All necessary settings can be performed automatically through the touchscreen display. Even the fold roller gap adjustment is automated. Maximum production speed is 4,500 books per hour with A5 booklets.

Top and Bottom Trimmer TBC-200L

TBC-200L can be connected with the SPF-200/FC-200 series bookletmaking system. A stand alone model is also available to connect to your existing bookletmaker.



Bookletmaker for Landscape SPF-200L+FC-200L

This system performs the collating and stitching the landscape single sheets. SPF-200L+FC-200L allows the A4 landscape finishing which is not supported by the previous model. Also, all the necessary settings can be performed automatically through the color touchscreen display.



High-speed Offline Feeder **HOF-400**

Saddle-stitcher SPF-30S

Accumulator/Folder ACF-30

Paper Jogger for Right Side Delivery PJ-77R

High speed hole punching can be performed without any

and through modes can be selected for efficient in-line

production slow-down of the SPF-200A. Hole punch, press

Three-knife Trimmer HTS-30S

Hole Punch Unit **HP-200A**

bookletmaking production.

Digital Prints piled up on the sheet feed station are reliably transported to the bookletmaker. A standard mark sensor enables variable sheet count documents to be handled with integrity and verification. The system feeds at a speed of 25,000 sheets (A3) per hour.



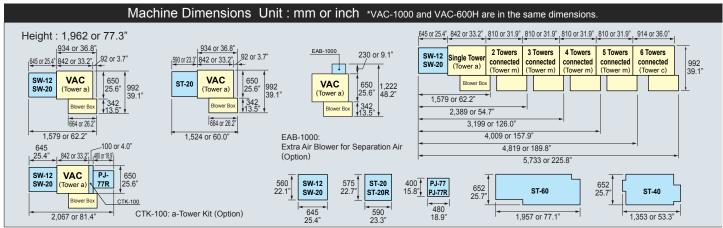


VAC 1000 Major Chariffontions							
VAC-1000 Major Specifications							
Model	VAC-1000a, VAC-1000m, VAC-1000c						
Number of Bins	10 bins 20 bins		30 bins	40 bins	50 bins	60 bins	
Sheet Feeding System	Air Roter						
	Width x Length						
	1 1 1 1 1 1 1 1 1 1 1 1 1 1 1 1 1 1 1	Max	Max. 350 x 500 mm or 13.77" x 19.68"				
Sheet Size		Min.	in. 148 x 148 mm or 5.83" x 5.83"				
	(C)	Mac	Machine can collate the sheet of 120 mm or 4.73"				
		widt	width when option guide is attached.				
	Coated Paper: 74 to 210 gsm (20 to 55 lb)						
Sheet Weight Range	Normal Paper: 53 to 210 gsm (14 to 55 lb)						
	8-page fold signature: up to 105 gsm (27 lb)						
Bin Stack Height	Max. 55 mm or 2.16"						
Sheet Overlap	4 Steps						
	Max. 9,900 sets per hour (A5LEF, Straight Receiving)						
	10 bins	Max. 8,900 sets per hour (A4LEF, Straight Receiving)					
		*Production speed is limited by the type of finisher or sheet weight.					
D 1 11 0 1	20 bins Max. 6,900 sets per hour (A4LEF, Straight Receiving)						
Production Speed	30 bins Max. 6,400 sets per hour (A4LEF, Straight Receiving)						
	40 bins Max. 5,000 sets per hour (A4LEF, Straight Receiving)						
	50 bins Max. 4,500 sets per hour (A4LEF, Straight Receiving)						
	60 bins Max. 4,000 sets per hour (A4LEF, Straight Receiving)						
Voltage / Frequency	Single Phase, 208 / 220 / 230 / 240 V, 50 / 60 Hz						
	Width 934 mm	Width 1,744 mm	Width 2,554 mm	Width 3,364 mm	Width 4,174 mm	Width 5,088 mm	
Machine Dimensions	or 36.8"	or 68.7"	or 100.6"	or 132.5"	or 164.4"	or 200.4"	
	Depth 992 x Height 1,962 mm or 39.1" x 77.3"						

VAC-600H Major Specifications						
Model	VAC-600Ha, VAC-600Hm, VAC-600Hc					
Number of Bins	6 bins 12 bins 18 bins 24 bins		24 bins	30 bins	36 bins	
Sheet Feeding System	Suction Rotor Feeding System					
Sheet Size	Will Const	Max		n mm or 13.7 mm or 4.73		
Sheet Weight Range	Coated Paper: 74 to 210 gsm (20 to 55 lb) Normal Paper: 53 to 210 gsm (14 to 55 lb) 8-page fold signature: up to 105 gsm (27 lb)					
Bin Stack Height	Max. 130	mm or 5.11	"			
Sheet Overlap	4 Steps					
	Max. 9,900 sets per hour (A5LEF, Straight Receiving) 6 bins Max. 9,600 sets per hour (A4LEF, Straight Receiving) *Production speed is limited by the type of finisher or sheet weight.					
Decidentia o On and	12 bins Max. 7,000 sets per hour (A4LEF, Straight Receiving)					
Production Speed	18 bins Max. 6,600 sets per hour (A4LEF, Straight Receiving)					
	24 bins Max. 5,000 sets per hour (A4LEF, Straight Receiving)					
	30 bins Max. 4,500 sets per hour (A4LEF, Straight Receiving)					
	36 bins Max. 4,000 sets per hour (A4LEF, Straight Receiving)					
Voltage / Frequency	Single Phase, 200 / 208 / 220 / 230 V, 50 / 60 Hz Single Phase, 240 V, 50 Hz					
	Width 934 mm			Width 3,364 mm	Width 4.174 mm	Width 5.088 mm
Machine Dimensions	or 36.8"	or 68.7"	or 100.6"	or 132.5" 39.1" x 77.	or 164.4"	or 200.4"

Available Receiving Trays						
Name Model		Model	Sheet Size	Receiving Tray Capacity		
Criss-Cross Receiving Tra	selection	SW-12 SW-20	Max. W320 x L470 mm or 12.60" x 18.51" Min. W148 x L210 mm or 5.83" x 8.27"	A5 - A4: 170 mm or 6.7" A4 - A3: 100 mm or 4.0"		
Stacker Receiving Tray	selection	ST-20	- Max. W320 x L450 mm or 12.60" x 17.72" Min. W182 x L128 mm or 7.17" x 5.04"	320 mm or 12.6"		
For right side delivery	option	ST-20R	Widx. VV320 x E430 Hill Of 12.00 x 17.72 Will. VV102 x E120 Hill Of 7.17 x 5.04			
Paper Jogger	option	PJ-77	- Max. W320 x L460 mm or 12.60" x 18.11" Min. W128 x L182 mm or 5.04" x 7.17"	110 mm or 4.4"		
For right side delivery	option	PJ-77R	Wax. W320 X E400 Hilli 01 12.00 X 16.11 Willi. W120 X E102 Hilli 01 3.04 X 7.17			
Bypass Stacker	option	ST-40	Max. W350 x L500 mm or 13.8" x 19.7" Min. W182 x L128 mm or 7.2" x 5.0"	360 mm or 14.1		
Tandem Stacker	option	ST-60	Max. W350 x L500 mm or 13.8" x 19.7" Min. W182 x L128 mm or 7.2" x 5.0"	Receiving Tray A (R) 360 mm or 14.1" Receiving Tray B (L) 580 mm or 22.8"		

Finishing Devices Option						
Name	Model	Name	Model			
Bookletmaking System	SPF-200A+FC-200A / SPF-200L+FC-200L	High-speed Offline Feeder	HOF-400			
Bookletmaking System (Hole Punch Unit connected)	SPF-200A+HP-200A+FC-200A SPF-200L+HP-200A+FC-200L	Saddle-stitching System	StitchLiner5500 (ACF-30+SPF-30S+HTS-30S)			
Bookletmaking System	SPF-200A+FC-200A+TBC-200L	Sub Accumulator	SA-40			
(Top and Bottom Trimmer connected)	SPF-200L+FC-200L+TBC-200L	Bypass Conveyor	BC-20			



^{*}The machine design and specifications are subject to change without any notice.

Horizon

HORIZON INTERNATIONAL, INC.

510 Kuze Ooyabu-cho, Minami-ku, Kyoto, 601-8206, Japan Phone: +81-(0)75-934-6700 Fax: +81-(0)75-934-6708 www.horizon.co.jp

Distributed by



Standard Finishing Systems, 10 Connector Road, Andover, MA 01810 877-404-4460 978-470-1920 Fax 978-470-2771 www.standardfinishing.com